275 Series - Motor Reversing Contactor 2X - 3PST, 15 Amp



The 275 series is a 2 coil, compact motor reversing contactor which finds extensive applications in the industrial door operator industry, the hoist industry and electronic wheel balancers, to name a few. The 275 series has Quick connect coil terminals extending out the back (opposite the contact terminals), mechanically interlocked armatures is a standard feature.



GENERAL SPECIFICATIONS (@ 25° C)

Contacts:

3PST-NO Double Make per side **Contact Configuration** Silver alloy **Contact Material** Contact Rating 120 / 240VAC Resistive 15 Amp / 10 Amp Motor 120VAC 1 Phase 1Hp Motor 240VAC 1 Phase 1.5Hp 3Нр Motor 240VAC 2-3 Phase Motor 480 / 600VAC 2-3 Phase 3Нр Contact Resistance, Initial 100milliohms max @ 6VDC



Coils Available AC and DC
Nominal Coil Power 17VA 4.9W
Input Voltage Tolerance - AC 85% to 110% of nominal
Input Voltage Tolerance - DC
Drop-out voltge 10% of nominal
Duty Continuous

Timing:

Operate Time (max) 50mS Release Time (max) 30mS

Dielectric Strength:

Across Open Contacts

Between Mutally Insulated Points
Insulation Resistance

2500 VRMS
2500 VRMS
1000 Megohms @ 500 VRMS

Temperature:

Operating -34 to 74°C (-30 to 165°F) Storage -40 to 105°C (-40 to 221°F)

Life Expectancy:

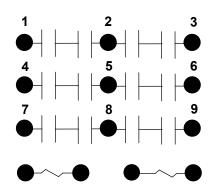
Electrical (full load operations) 100,000 Mechanical (no load operations) 5,000,000

Miscellaneous:

Mounting Position Vertical , Contacts Up Enclosure Semi-Enclosed Weight 16.0oz (406 grams)



275 Wire Diagram

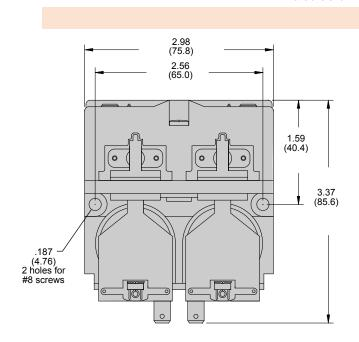


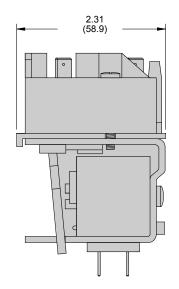
Motor Relays

15 - 75 Amp

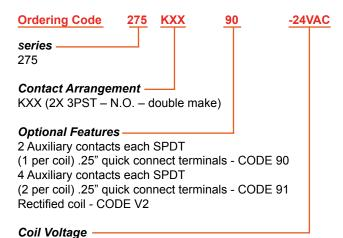
Outline Dimensions

Dimensions Shown in inches & (millimeters)









AC: 12, 24, 120, 240 (Add VAC) DC: 12, 24, 125 (Add VDC)

Coil Specifications

AC Coil, 50/60HZ		DC Coil	
Nominal	Resistance	Nominal	Resistance
voltage	ohms ±10%	voltage	ohms ±10%
12	1.24	12	31
24	4.80	24	125
110-120	125	32	210
220-240	500	48	500